

## **How to: View Student Data & Reports**

The Juice's teacher portal provides educators with actionable data and downloadable reports.

Discover insights to plan for individual, small group or whole class instruction.

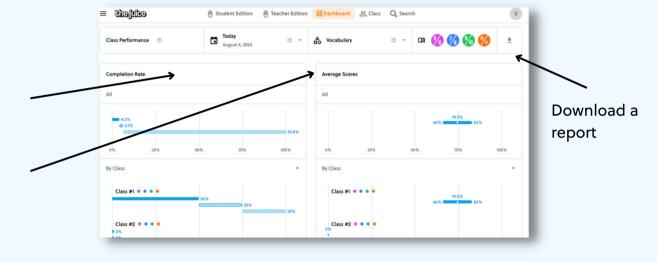
### **DASHBOARD**

View classroom analytics on the "Dashboard" tab. Use the graphs to view completion rate and

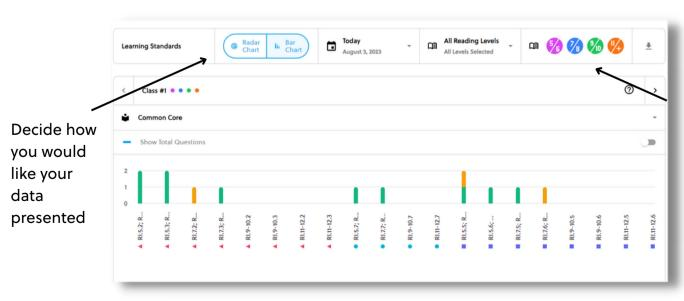
average score.

View performance by class and filter by date

Filter class data by category



Scroll down to see class performance against learning standards.

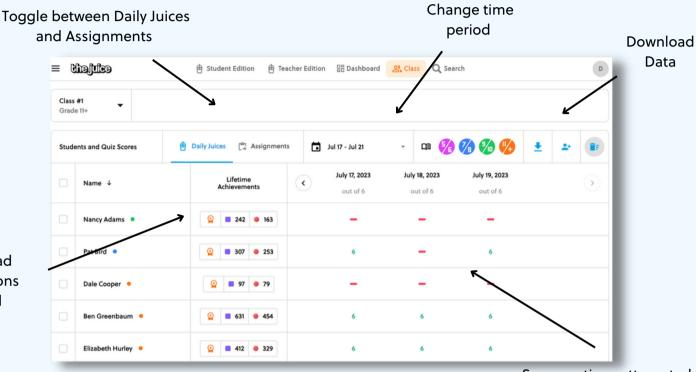


Select reading level and download data



# **CLASS**

View Daily Juice completion on the "Class Tab." Here you will also see Student Lifetime Achievements with how many articles and questions they have read in total.

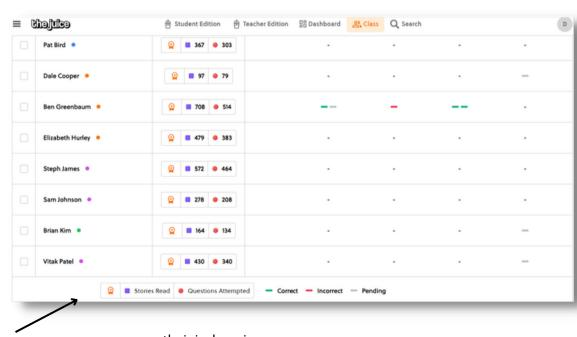


See total articles read and questions answered

See questions attempted on The Daily Juice or Assignments

View progress and performance on assignments when you select the "Assignments Tab"

Use the key to determine what questions were completed and if the question was correct

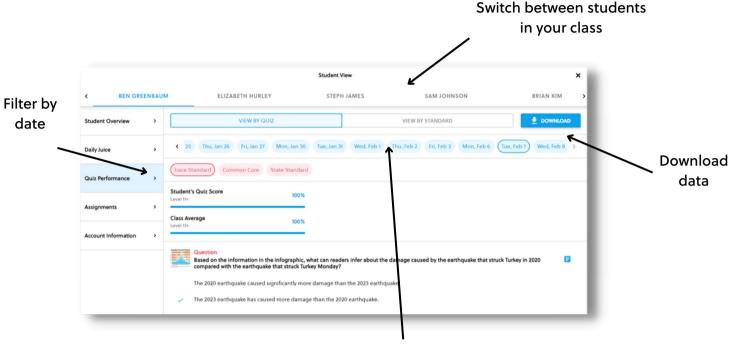


thejuicelearning.com



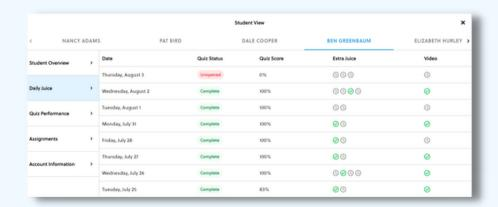
### **INDIVIDUAL STUDENT DATA**

Find individual student data and performance by clicking on a student's name in the class tab. A new view will open up and show their performance by Daily Juice articles and assignments.



View by performance by quiz or standard

View student engagement data with the Daily Juice content by selecting the "Daily Juice" tab.



### **ADDITIONAL SUPPORT**

Visit our <u>FAQs</u> or watch our <u>product walkthrough</u> videos. Still not finding the answer to your question? Do not hesitate to reach out via our <u>customer support form</u>.